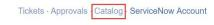
Service Now (FSSA): Completing the Financial Systems Security Application


The Financial Systems Security Application (FSSA) is used by faculty and staff who need to request system access to Columbia University's Financial Systems. This job aid details those steps.

Submitting an FSSA to apply for Financial Systems and Roles

- 1. Log on to Service Now https://columbia.service-now.com
- 2. Click **Catalog** from either the upper right side or the bottom of the ServiceNow Customer Portal Screen.









Get Help

Submit an Incident to the Service Desk.



Tickets

Your Incident & Service Request tickets.



Approvals

Your pending & past approval requests.



Catalog

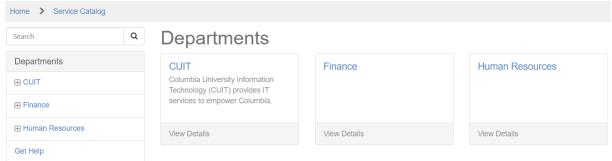
Catalog with requests for various services.



Surveys

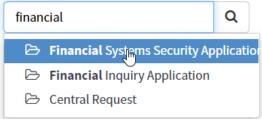
Your opportunity to help improve the quality of support provided to the Columbia community.

The Service Catalog screen appears.

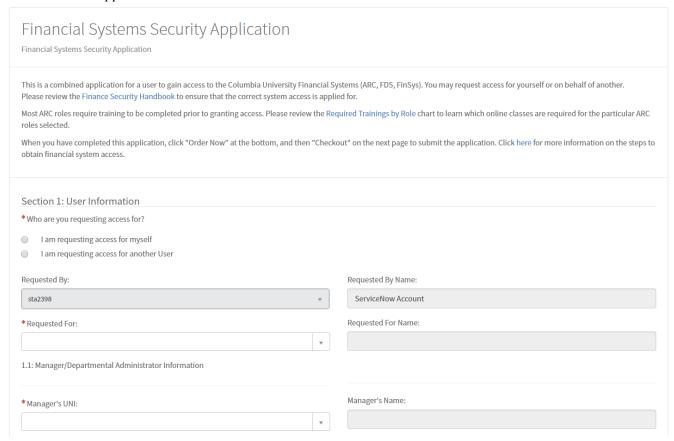


Service Now (FSSA): Completing the Financial Systems Security Application

3. Type Financial Systems Security Application in the Search field and click the matching result.



The FSSA form appears.

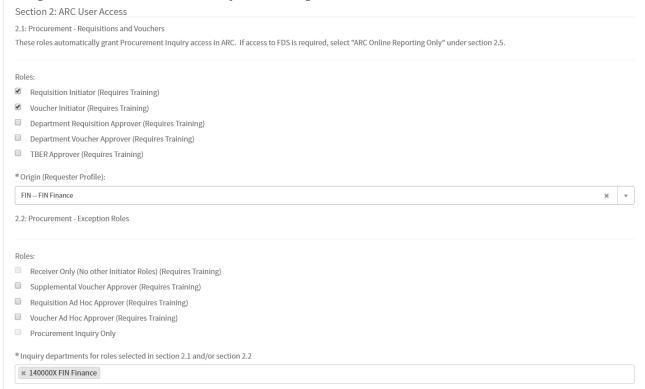


- 4. Complete Section 1: User Information. You can submit a request on behalf of another user. If the Request By and Manager UNI are the same when submitting on behalf of a subordinate, the application will be routed directly to the DAF Administrator for approval. Other information to complete:
 - **User Type** Enter your relationship to the University (If you are a Consultant/Temp or a Columbia Affiliate, you must enter both an Access Begin Date and an Access Expiration Date.)
 - Access Type Enter the type of request
 - DAF Department The School / Admin Unit who is authorized to grant access

2

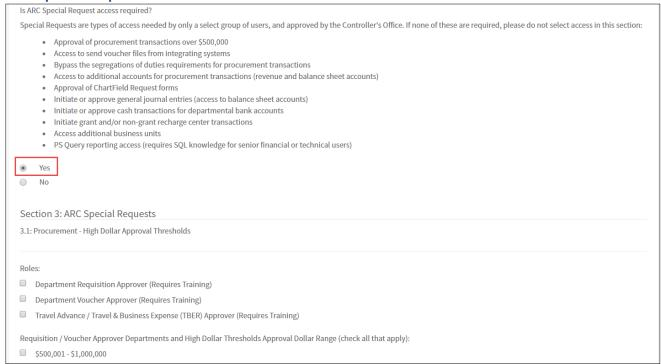
Service Now (FSSA): Completing the Financial Systems Security Application

5. Complete **Section 2: ARC User Access.** Select the Roles for which you are applying. Any Roles that require training will be indicated. View the required training here.



Note: Certain roles will require the completion of additional fields. For example, if you select Requisition Initiator, you will need to indicate the Origin (school / department) and Inquiry departments.

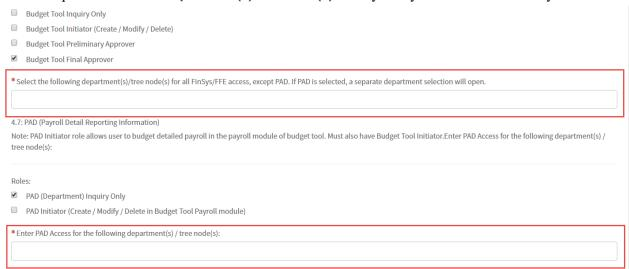
6. If you selected Yes for Is ARC Special Request access required?, select the desired Roles from Section 3: ARC Special Requests.



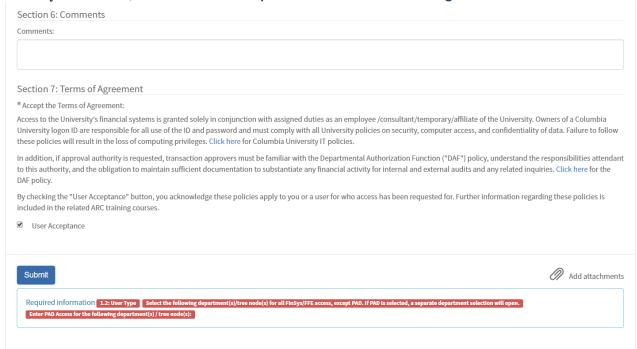


Service Now (FSSA): Completing the Financial Systems Security Application

7. Complete **Section 4: FINSYS/FFE User Access** if you are applying for FinSys/FFE Roles. You are required to indicate **department(s)/tree node(s)** for any FinSys/FFE and PAD roles you select.



8. Enter any Comments, select the User Acceptance box for the Terms of Agreement and click Submit.



The Request Details appears.

